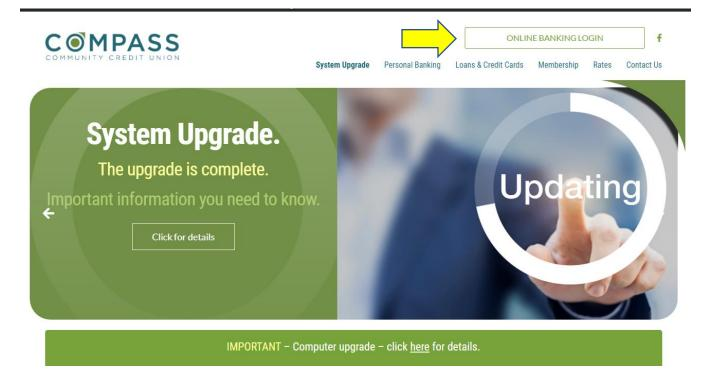
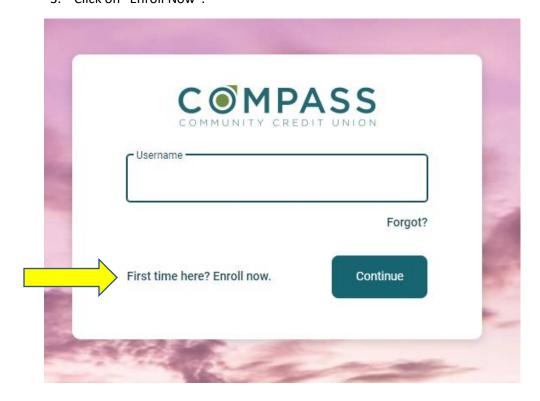
Quick Start Guide to Online Banking Enrollment

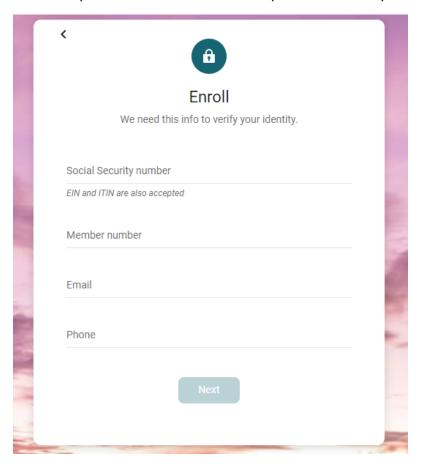
- 1. Go to compassccu.org
- 2. Click on "Online Banking Login" in the upper right of the home page.



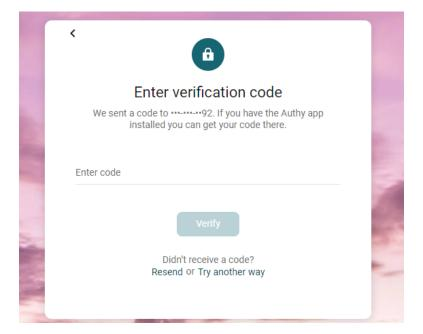
3. Click on "Enroll Now".



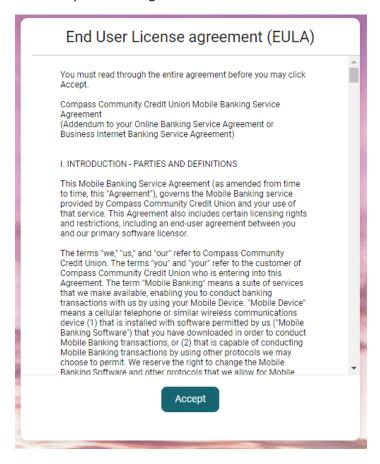
4. Enter your information. You will need your Social Security number, member number, email and phone.



5. A verification code will be sent via text or phone call. Enter the code.



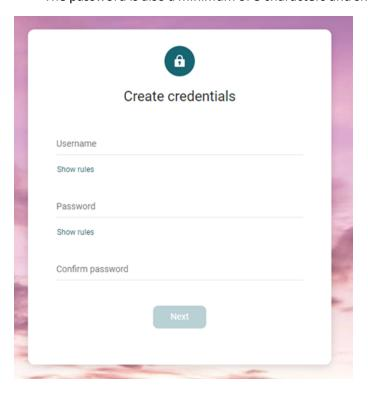
6. Accept the user agreement.



7. Create your credentials.

You'll need a minimum 8 characters for the username.

The password is also a minimum of 8 characters and should include a letter & number. Your password is case sensitive.



8. You are all set!

